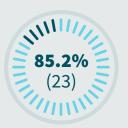
Our Staff in 2016



% FEMALE **GRADE** % MALE 14.8% Secretary General, Second Secretary General, Deputy Secretary General, and **Assistant Secretary** 31.8% (28.9)



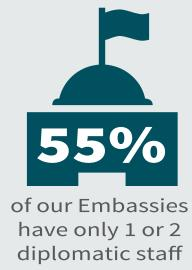




56%











First Secretary/Assistant Principal and equivalent

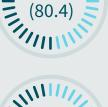


55.6% (100.8)



68.2% (62)













Third Secretary/Administrative Officer/ Higher Executive Officer and equivalent

Counsellor/Principal Officer and equivalent



